



MARKET REPORTS 2017

EXCEPTIONAL PROPERTIES, EXCLUSIVE LOCATIONS

SPAIN • PORTUGAL • ANDORRA

WWW.LUCASFOX.COM








BARCELONA



MARESME





SITGES



MADRID



VALENCIA





COSTA BRAVA 49
& GIRONA




MARBELLA-COSTA DEL SOL



IBIZA









LUCAS FOX VOLUME OF SALES TRANSACTIONS

Source: Lucas Fox sales data





LUCAS FOX

VALUE OF SALES TRANSACTIONS

Source: Lucas Fox sales data



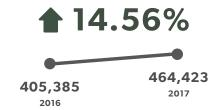
€830,000

LUCAS FOX AVERAGE PROPERTY PRICE 2017



VOLUME OF SALES TRANSACTIONS

Source: National Institute of Statistics







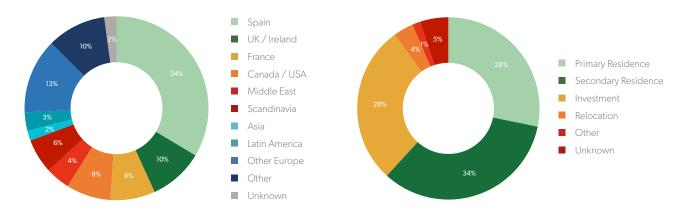
38,702
AVERAGE NUMBER OF TRANSACTIONS PER MONTH

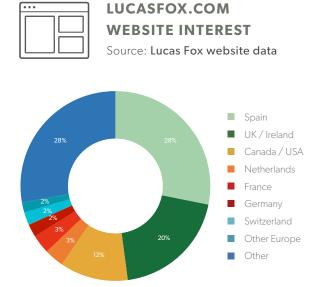
The figures for 2017 are provisional and may be subject to change.





LUCAS FOX BUYER (ALL REGIONS) COUNTRY OF ORIGIN & MOTIVATION FOR PURCHASE



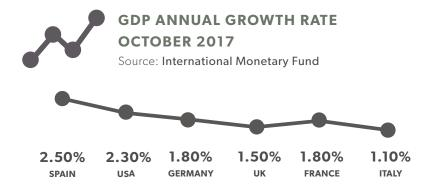


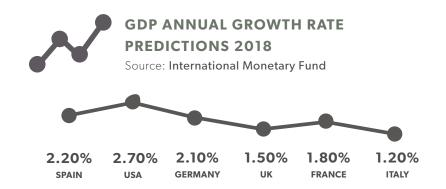




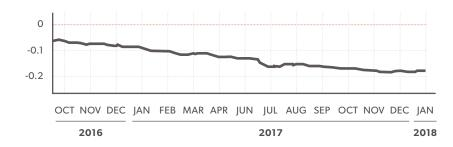


















NUMBER OF TOURISTS VISITING SPAIN

Source: United Nations World Tourism Organization

60.7 M 64.9 M
2013 2014



The figures for 2017 are provisional and may be subject to change.

TOURIST SPEND
Source: Frontur

AVERAGE DAILY SPEND



TOTAL SPEND






TOURISM


Source: Spanish Government

12%
PERCENTAGE OF SPAIN'S
GDP FROM TOURISM
2017





2017





BARCELONA

"Lucas Fox Barcelona had another exceptional year for sales in 2017 with a 24% rise in transactions compared to 2016. The average sales price was also up significantly – from €726,000 in 2016 to €805,000 in 2017. This shows that, despite the political uncertainty from October to December, the demand for homes in Spain's second city has continued to show steady growth.

Demand from international investors has been growing year-on year with foreign buyers – mainly from Northern Europe and the United States – now representing more than two thirds of Lucas Fox Barcelona sales. Half of all Lucas Fox Barcelona sales are now for new homes, which is in line with our forecasts, and interest in these turnkey products continues to grow from both national and international investors.

Numerous exciting New Developments are coming onto the market in 2018, which is expected to satiate at least some of this demand. The exponential growth in the Catalan capital has also presented alluring yield opportunities for investors compared to other regions in Spain."

"2017 started very strongly. Rent values continued to increase but as the political situation deteriorated sharply towards September we started noticing a change in the rental values and amount of transactions from international clients.

The most popular areas continue to be Eixample Left and Right. At the start of the school year, demand for homes in the Zona Alta always picks up due to the location of international schools."



SHIRLEY RHODES
Lucas Fox
Head of Rentals



ROD JAMIESON Lucas Fox Head of Operations





LUCAS FOX BARCELONA VOLUME OF SALES TRANSACTIONS


Source: Lucas Fox sales data





LUCAS FOX BARCELONA VALUE OF SALES TRANSACTIONS



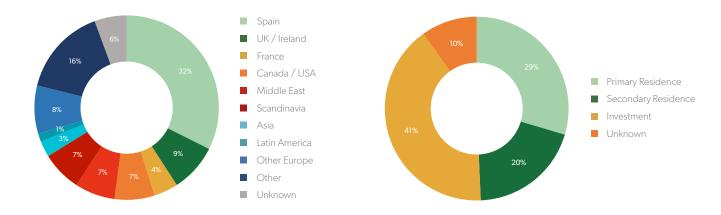






LUCAS FOX BARCELONA MID-MARKET BUYER (BETWEEN €450,000 AND €900,000) COUNTRY OF ORIGIN & MOTIVATION FOR PURCHASE

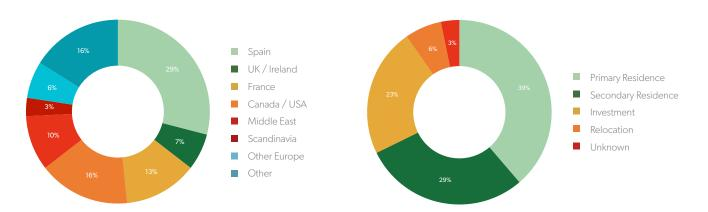
Source: Lucas Fox sales data





LUCAS FOX BARCELONA PRIME MARKET BUYER (OVER €900,000)

COUNTRY OF ORIGIN & MOTIVATION FOR PURCHASE



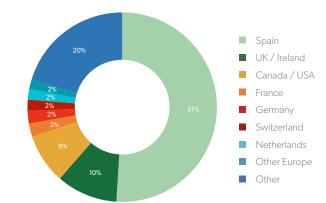







LUCASFOX.COM BARCELONA WEBSITE INTEREST

Source: Lucas Fox website data









LUCAS FOX BARCELONA VOLUME OF RENTAL TRANSACTIONS

Source: Lucas Fox rental data





LUCAS FOX BARCELONA AVERAGE RENTAL PRICE

Source: Lucas Fox rental data



AVERAGE RENTAL PRICE PER LOCATION









VOLUME OF SALES TRANSACTIONS BARCELONA AND SPAIN

Source: National Institute of Statistics





12.96%



14.56%













4,380

AVERAGE NUMBER OF TRANSACTIONS PER MONTH

2017




38,702

AVERAGE NUMBER OF TRANSACTIONS PER MONTH

2017





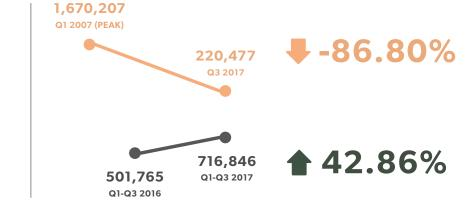




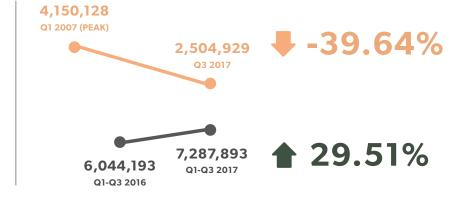
TOTAL VALUE OF SALES TRANSACTIONS BARCELONA ('000 €)

Source: Spanish Department of Development









The figures for Q3 2017 are provisional and may be subject to change.







MID-MARKET VOLUME OF SALES TRANSACTIONS (BETWEEN €450,001 AND €900,000) BARCELONA AND SPAIN

Source: Spanish Department of Development









43.65%

1 30.87%



PRIME MARKET VOLUME OF SALES TRANSACTIONS (OVER €900,000) BARCELONA AND SPAIN

Source: Spanish Department of Development







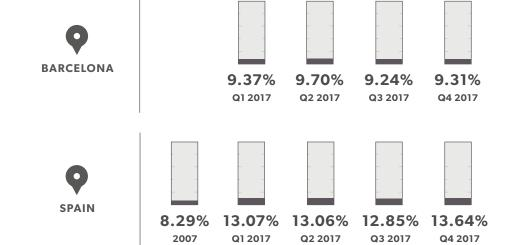


1 29.59%















NEW HOMES VOLUME OF SALES TRANSACTIONS BARCELONA AND SPAIN

Source: National Institute of Statistics

50% (Including Arras and Reserved Properties)

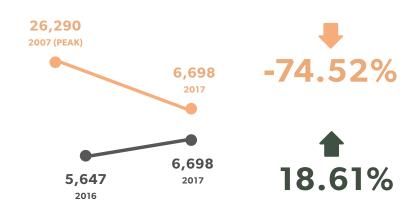
LUCAS FOX BARCELONA NEW HOMES VOLUME OF SALES TRANSACTIONS % OF TOTAL SALES

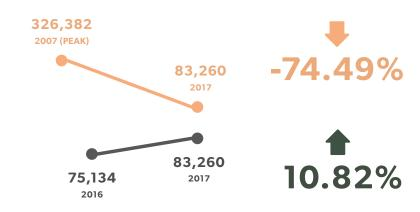
Source: Lucas Fox sales data



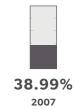




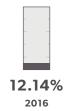




% OF TOTAL SALES



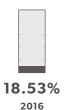
WWW.LUCASFOX.COM







2007



% OF TOTAL SALES



2017

The figures for 2017 are provisional and may be subject to change.





AVERAGE PROPERTY SALES PRICES (€/m²)

Source: Idealista

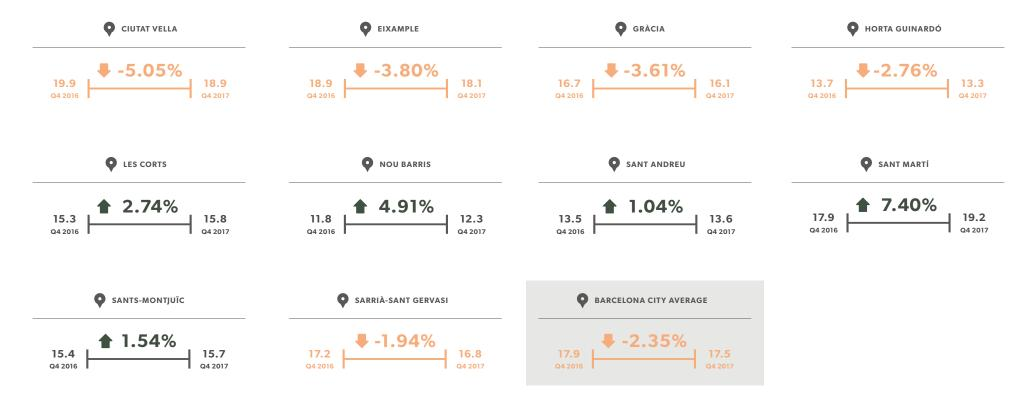






AVERAGE RENTAL PRICES (€/m²)

Source: Idealista













TOURISTS WITH A PRIMARY TRAVEL DESTINATION IN CATALONIA

Source: National Institute of Statistics



The figures for 2017 are provisional and may be subject to change.

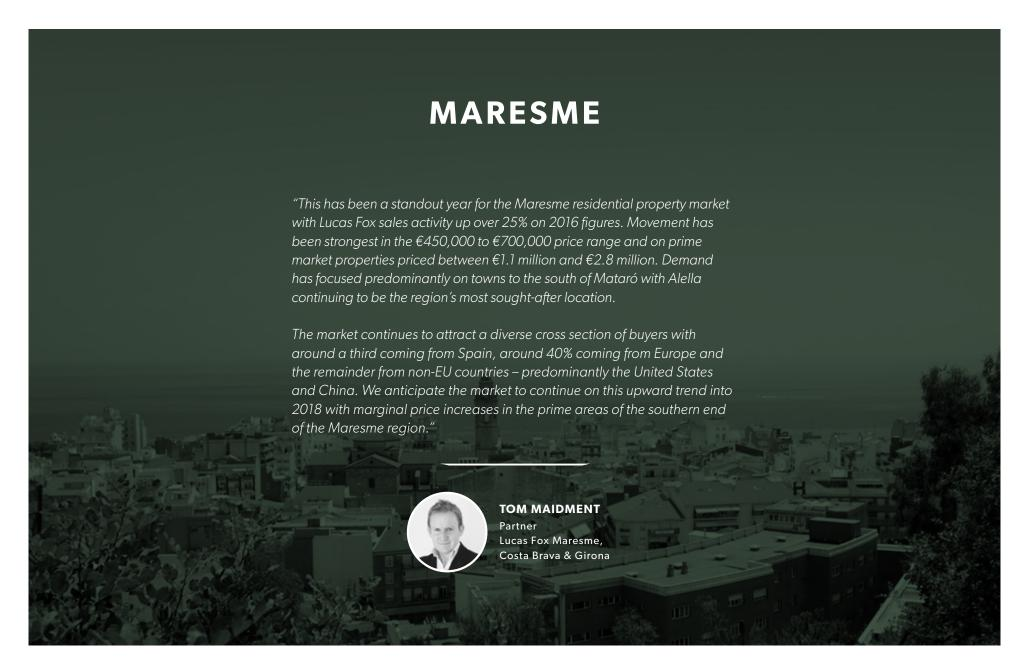
















LUCAS FOX MARESME VOLUME OF SALES TRANSACTIONS


Source: Lucas Fox sales data





LUCAS FOX MARESME VALUE OF SALES TRANSACTIONS



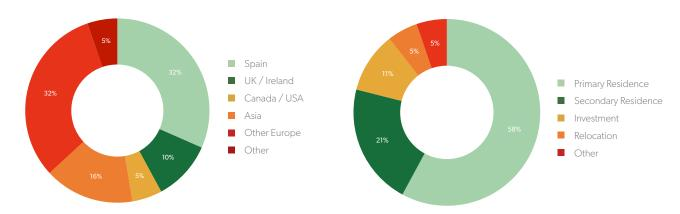






LUCAS FOX MARESME BUYER COUNTRY OF ORIGIN & MOTIVATION FOR PURCHASE

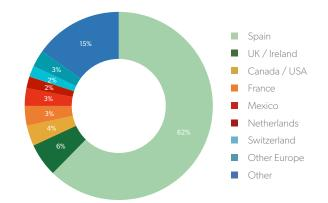
Source: Lucas Fox sales data





LUCASFOX.COM MARESME WEBSITE INTEREST

Source: Lucas Fox website data



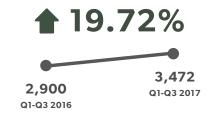






VOLUME OF SALES TRANSACTIONS MARESME

Source: Generalitat de Catalunya





Q4 2016



AVERAGE PROPERTY SALES PRICES (€/m²)

Q4 2016

Source: Idealista



Q4 2016

Q4 2016















LUCAS FOX SITGES VOLUME OF SALES TRANSACTIONS

Source: Lucas Fox sales data

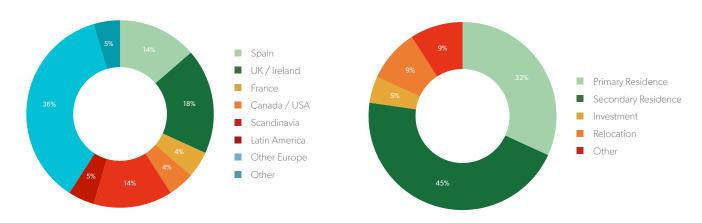








LUCAS FOX SITGES BUYER COUNTRY OF ORIGIN & MOTIVATION FOR PURCHASE

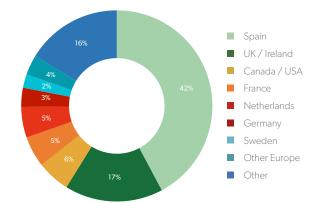






LUCASFOX.COM SITGES WEBSITE INTEREST

Source: Lucas Fox website data



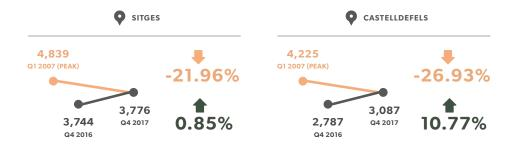


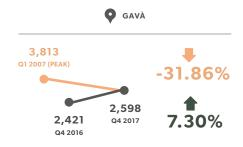




AVERAGE PROPERTY SALES PRICES (€/m²)

Source: Idealista









AVERAGE RENTAL PRICES (€/m²)

Source: Idealista
























LUCAS FOX MADRID VOLUME OF SALES TRANSACTIONS

Source: Lucas Fox sales data



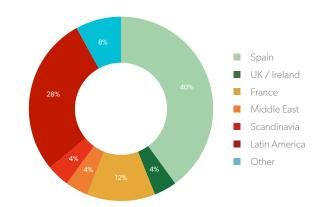


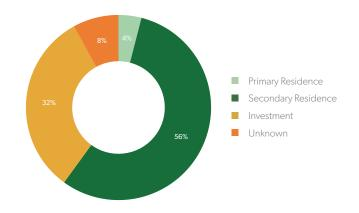




LUCAS FOX MADRID BUYER COUNTRY OF ORIGIN & MOTIVATION FOR PURCHASE

Source: Lucas Fox sales data



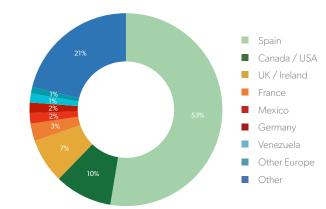






LUCASFOX.COM MADRID WEBSITE INTEREST

Source: Lucas Fox website data







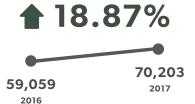


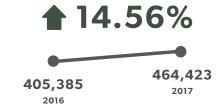
VOLUME OF SALES TRANSACTIONS COMMUNITY OF MADRID AND SPAIN

Source: National Institute of Statistics

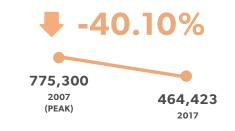
















38,702
AVERAGE NUMBER OF TRANSACTIONS PER MONTH



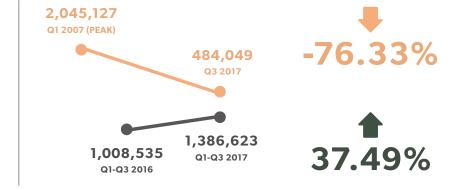




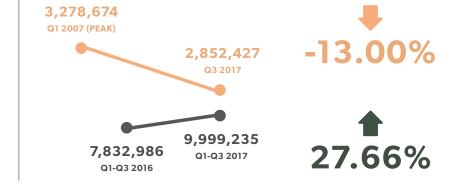
TOTAL VALUE OF SALES TRANSACTIONS COMMUNITY OF MADRID ('000 €)

Source: Spanish Department of Development















PRIME MARKET VOLUME OF SALES TRANSACTIONS (OVER €900,000) MADRID AND SPAIN

Source: Spanish Department of Development





1 30.92%





1 29.59%





















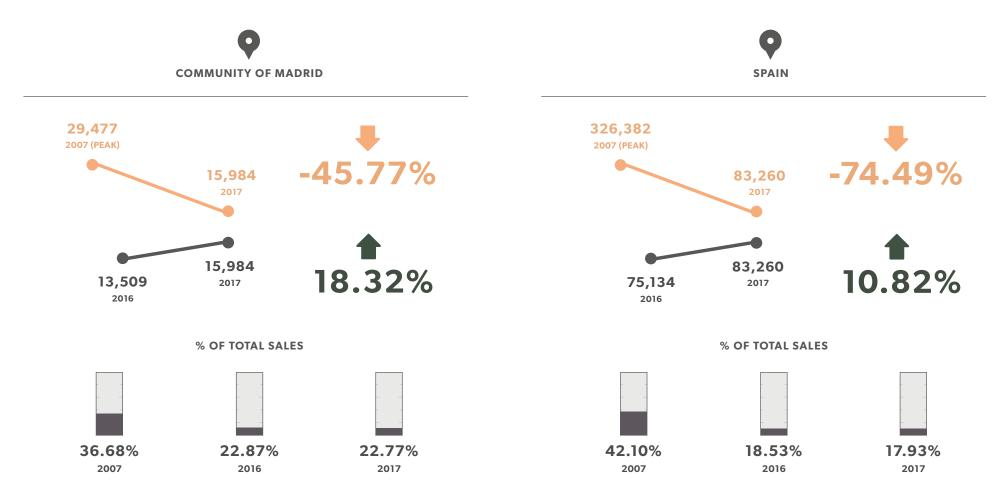
NEW HOMES VOLUME OF SALES TRANSACTIONS COMMUNITY OF MADRID AND SPAIN

Source: National Institute of Statistics

50%
(Including Arras and Reserved Properties)

LUCAS FOX MADRID NEW HOMES VOLUME OF SALES TRANSACTIONS % OF TOTAL SALES

Source: Lucas Fox sales data

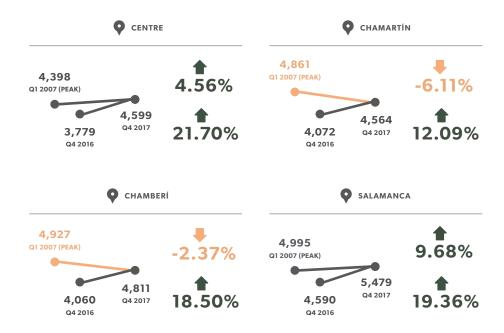






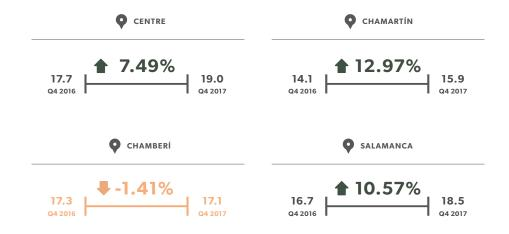
AVERAGE PROPERTY SALES PRICES (€/m²)

Source: Idealista















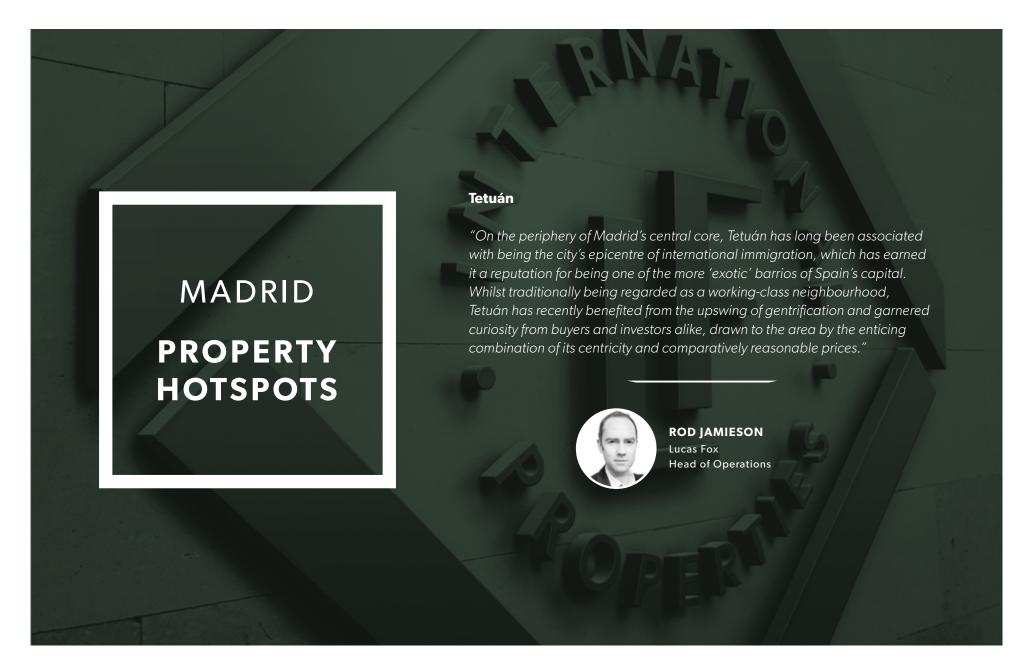






















LUCAS FOX VALENCIA VOLUME OF SALES TRANSACTIONS

Source: Lucas Fox sales data





LUCAS FOX VALENCIA VALUE OF SALES TRANSACTIONS

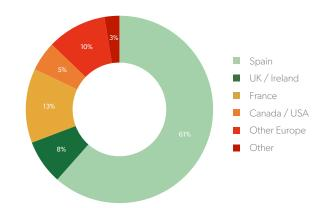
Source: Lucas Fox sales data

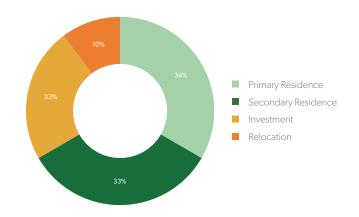




LUCAS FOX VALENCIA BUYER COUNTRY OF ORIGIN & MOTIVATION FOR PURCHASE

Source: Lucas Fox sales data



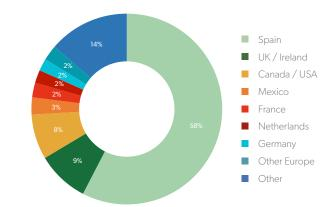







LUCASFOX.COM VALENCIA WEBSITE INTEREST

Source: Lucas Fox website data



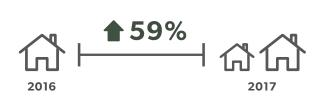







LUCAS FOX VALENCIA VOLUME OF RENTAL TRANSACTIONS

Source: Lucas Fox rental data













VOLUME OF SALES TRANSACTIONS VALENCIA AND SPAIN

Source: National Institute of Statistics





1 20.93%



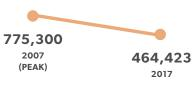
14.56%













2,226
AVERAGE NUMBER OF
TRANSACTIONS PER MONTH
2017



38,702
AVERAGE NUMBER OF TRANSACTIONS PER MONTH







TOTAL VALUE OF SALES TRANSACTIONS VALENCIA ('000 €)

Source: Spanish Department of Development



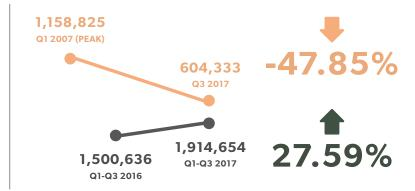





SPAIN









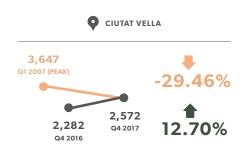






AVERAGE PROPERTY SALES PRICES (€/m²)

Source: Idealista







AVERAGE RENTAL PRICES (€/m²)

Source: Idealista











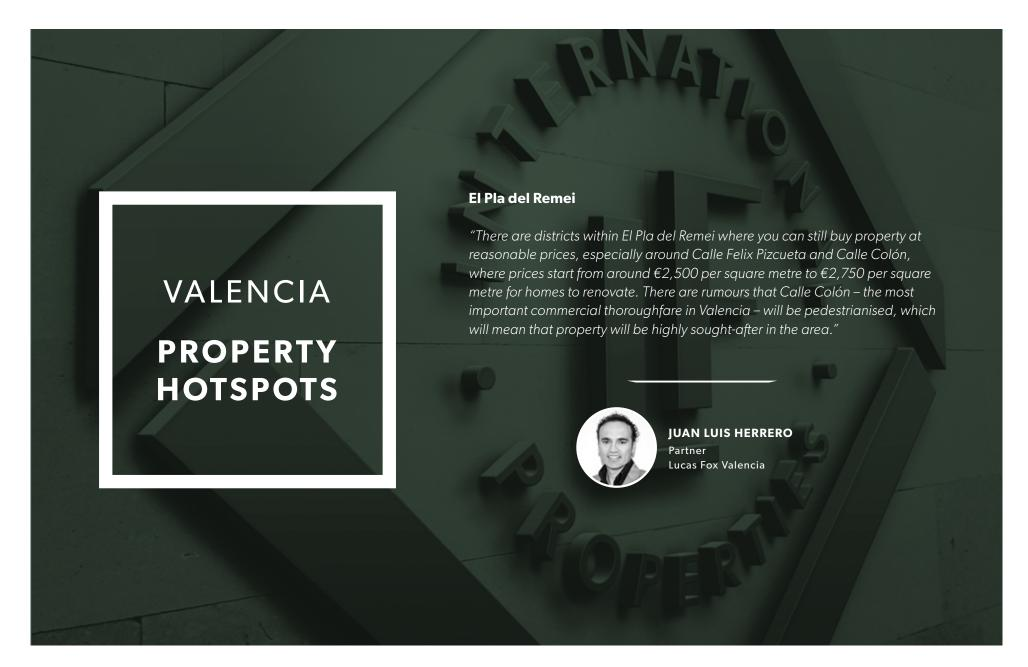






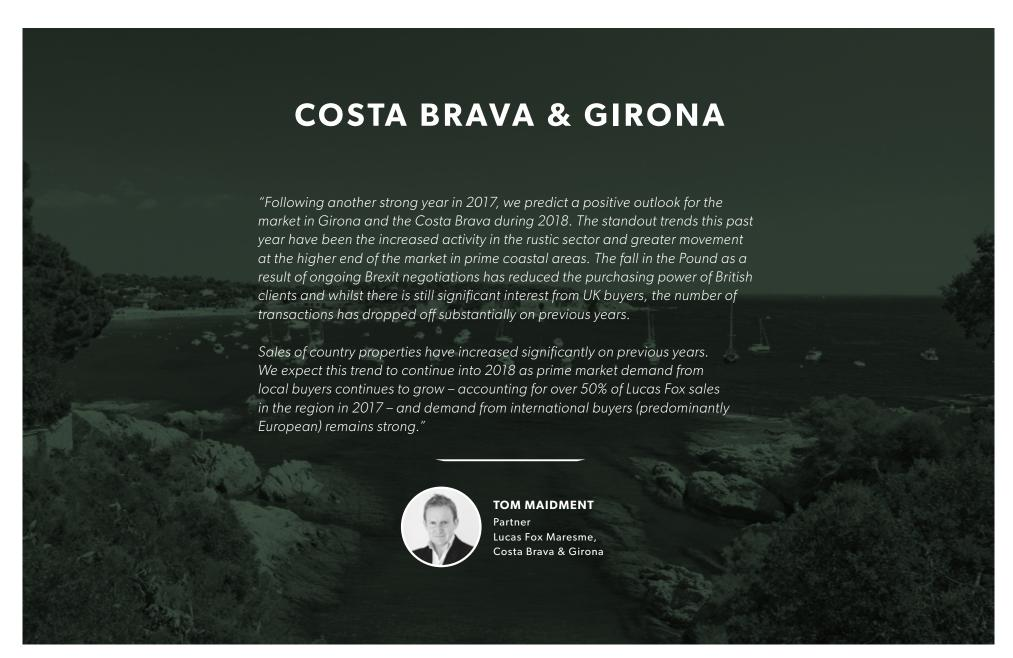










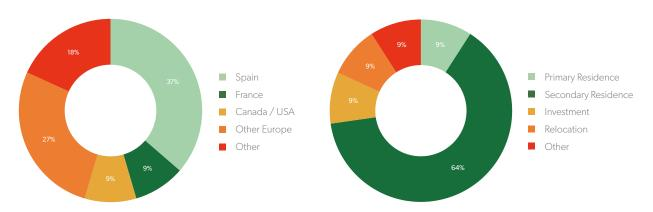






LUCAS FOX COSTA BRAVA & GIRONA BUYER COUNTRY OF ORIGIN & MOTIVATION FOR PURCHASE

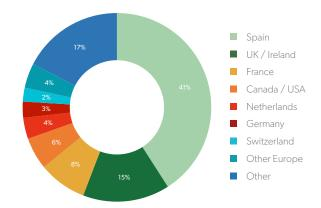
Source: Lucas Fox sales data





LUCASFOX.COM COSTA BRAVA & GIRONA WEBSITE INTEREST

Source: Lucas Fox website data









VOLUME OF SALES TRANSACTIONS GIRONA AND SPAIN

Source: National Institute of Statistics





SPAIN














2017







851 **AVERAGE NUMBER OF** TRANSACTIONS PER MONTH



38,702 TRANSACTIONS PER MONTH 2017





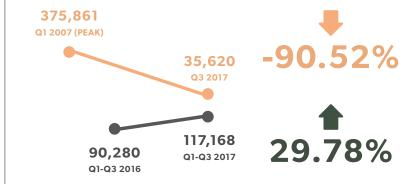




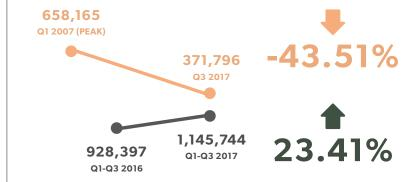
TOTAL VALUE OF SALES TRANSACTIONS GIRONA ('000 €)

Source: Spanish Department of Development















PRIME MARKET VOLUME OF SALES TRANSACTIONS (OVER €900,000) GIRONA AND SPAIN

Source: Spanish Department of Development





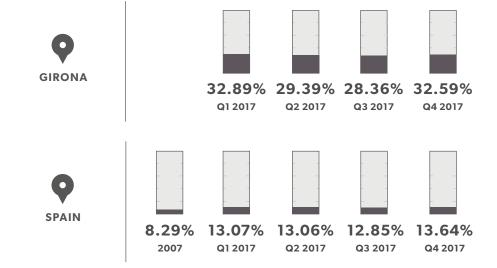






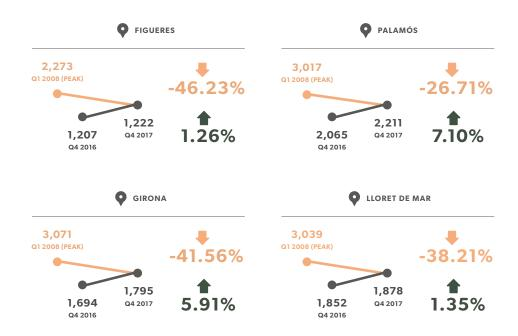












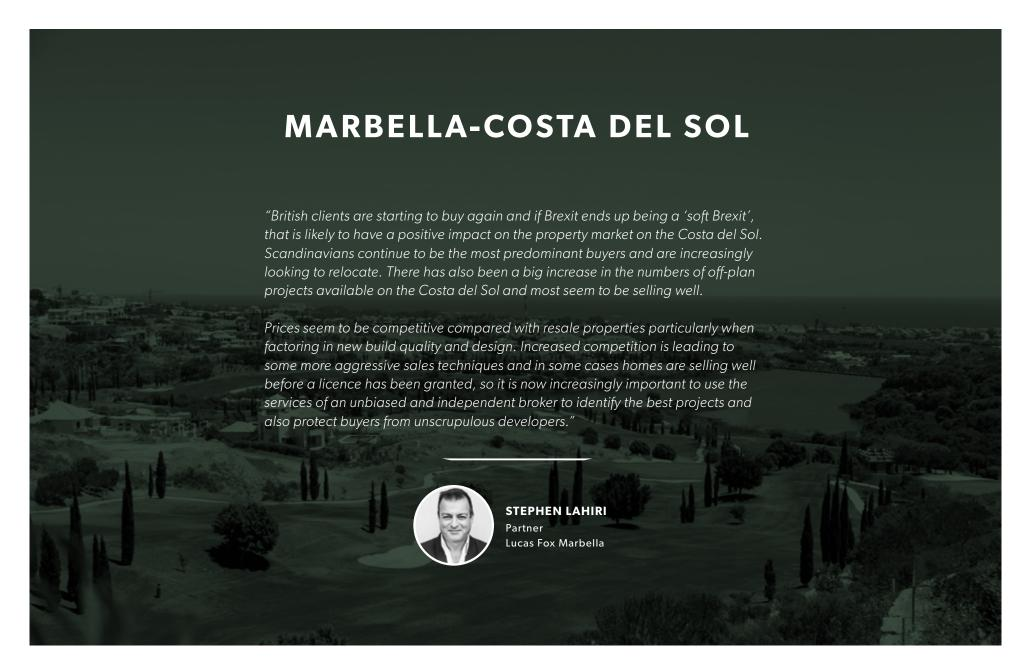
















LUCAS FOX MARBELLA-COSTA DEL SOL VOLUME OF SALES TRANSACTIONS

Source: Lucas Fox sales data





LUCAS FOX MARBELLA-COSTA DEL SOL VALUE OF SALES TRANSACTIONS

Source: Lucas Fox sales data



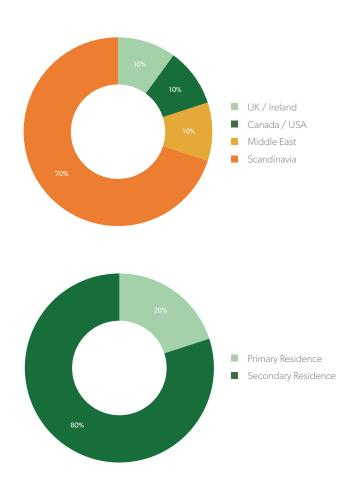






LUCAS FOX MARBELLA-COSTA DEL SOL BUYER COUNTRY OF ORIGIN & MOTIVATION FOR PURCHASE

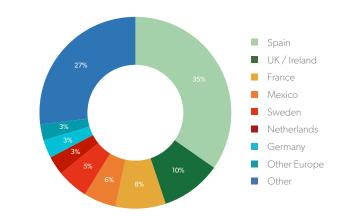
Source: Lucas Fox sales data





LUCASFOX.COM MARBELLA-COSTA DEL SOL WEBSITE INTEREST

Source: Lucas Fox website data







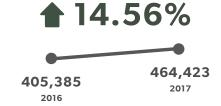
VOLUME OF SALES TRANSACTIONS MÁLAGA AND SPAIN

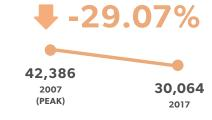
Source: National Institute of Statistics

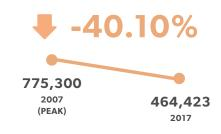














2,505
AVERAGE NUMBER OF
TRANSACTIONS PER MONTH
2017



38,702
AVERAGE NUMBER OF TRANSACTIONS PER MONTH





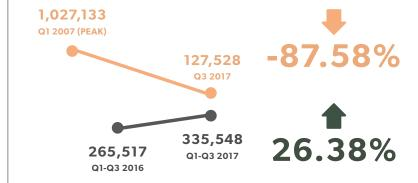




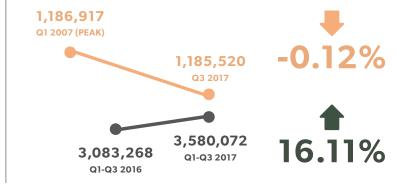
TOTAL VALUE OF SALES TRANSACTIONS MÁLAGA ('000 €)

Source: Spanish Department of Development















PRIME MARKET VOLUME OF SALES TRANSACTIONS (OVER €900,000) MÁLAGA AND SPAIN

Source: Spanish Department of Development





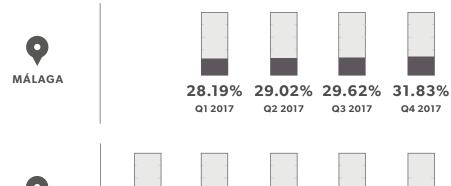






1 29.59%







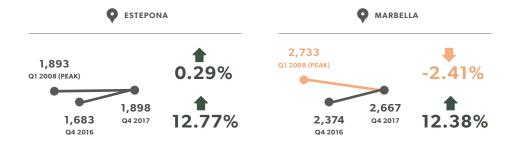




IIIO

AVERAGE PROPERTY SALES PRICES (€/m²)

Source: Idealista









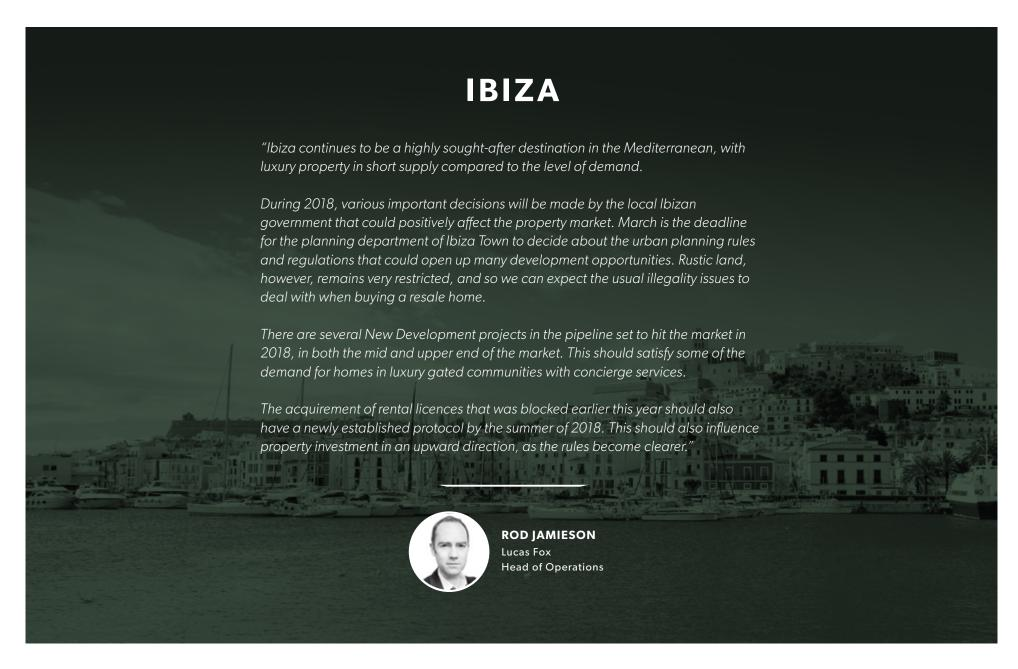










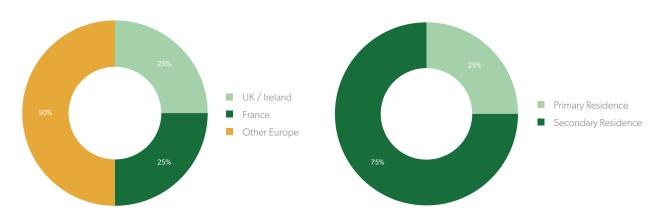


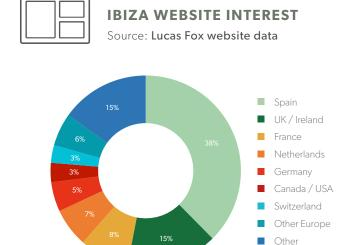





LUCAS FOX IBIZA BUYER COUNTRY OF ORIGIN & MOTIVATION FOR PURCHASE

Source: Lucas Fox sales data





LUCASFOX.COM







VOLUME OF SALES TRANSACTIONS BALEARIC ISLANDS AND SPAIN

Source: National Institute of Statistics

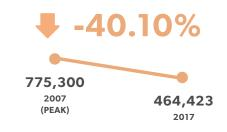














1,326
AVERAGE NUMBER OF TRANSACTIONS PER MONTH



38,702
AVERAGE NUMBER OF TRANSACTIONS PER MONTH



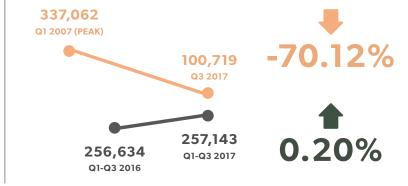




TOTAL VALUE OF SALES TRANSACTIONS BALEARIC ISLANDS ('000 €)

Source: Spanish Department of Development















PRIME MARKET VOLUME OF SALES TRANSACTIONS (OVER €900,000) BALEARIC ISLANDS AND SPAIN

Source: Spanish Department of Development











1 29.59%













AVERAGE PROPERTY SALES PRICES (€/m²)

Source: Idealista

EIVISSA

SANT JOSEP DE SA TALAIA

SANTA EULÀRIA DES RIU

★51.12%

5,165 3,417 Q4 2017 Q4 2016

10.61%

3,243 Q4 2017

★17.87%

Q4 2016

3,348 Q4 2017



PASSENGER ARRIVALS AT IBIZA AIRPORT

Source: Aena











SPAIN PORTUGAL ANDORRA

LUCAS FOX HEAD OFFICE

Pau Claris, 108, Principal \cdot 08009 Barcelona, Spain \cdot CIF: B64125438 **T** (+34) 933 562 989 \cdot **F** (+34) 933 041 848 \cdot **E** info@lucasfox.com

WWW.LUCASFOX.COM

